How To Find Out What Facebook Knows About You

By Bob Cusick (Spoiler Alert: AAAAAAAAH!)

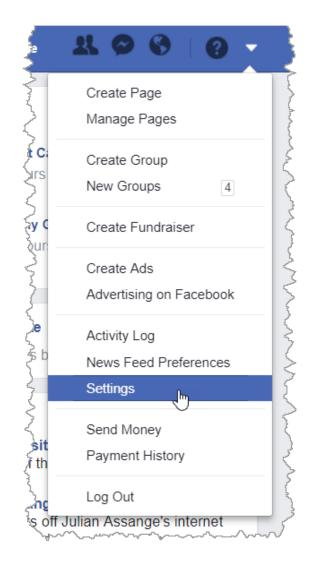
So, after I wrote the last PDF called "How To Stop (Some) Facebook Data Leaks" (download here: <u>https://bit.ly/2DLEJBV</u>) – I got to thinking about all the data that Facebook must store on me – and I wondered how far back it went.

So, I decided to download ALL the data that Facebook collected and IS STORING on me.

Whoa. What an eye-opener!

I'll share some of my findings below – but for now, let's get to the HOW you download your data.

To get started – log into your Facebook account **on a computer** (not a mobile device) and click the "down icon" to the right of the "?" link and choose "Settings":



Right on the first screen – you'll see the link that you're looking for:

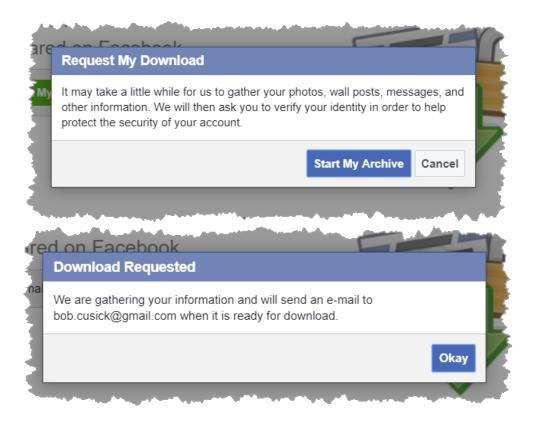
o ^o General	General Account	Settings	
🏮 Security and Login		-	
Privacy	Name	Bob Cusick	E
Timeline and Tagging	Username	https://www.facebook.com/bobcusick	E
Blocking Language	Contact		1
Face Recognition	Ad account contact		1
Notifications	Temperature	Fahrenheit	I
 Mobile Public Posts 	Manage Account	Modify your Legacy Contact settings or deactivate your account.	E
Apps	Download a copy of yo	ır Facebook data.	
📷 Apps 📭 Ads	L		

Once you click on that – you'll see the "Are you sure" screen:

earch		Q	🏀 Bob H	lome 🤽 🤗 (
Davusla a d Va				
	ur Information			
Get a copy of wha	t you've shared on Fa	cebook.		
	Start My Archive		2	
What's included?				
 Posts, photos and videos y Your messages and chat of 				
 Info from the About section And more 	of your profile			
You can access your Faceboo	c data by visiting your Activity Log or nt. You can learn more about access icludes in our Help Center			

When you click the "Start My Archive" button - you'll be prompted to enter your password.

You'll then see a couple of dialogs:



Then – you wait.

While you're waiting – you may want to check out: https://www.facebook.com/help/405183566203254

This will tell you all the data you can expect in your download. Quite frankly – I found the list quite disconcerting.

It took about 10 minutes or so for my archive to be ready. You'll get an email with a link to your download.

Once you click the link – it takes you back into Facebook:

Search			🎆 Bob I	Home 🤽 🔗 💔
Down	load Your Infor	mation		
Get a co	py of what you've sh	nared on Facebook.		= (0)
	of personal information you've sh sword to confirm that this is your	ared on Facebook. To protect your info, we'll account.	ask you to re-	
	Dow	vnload Archive		
Caution: P	otect your archive			
	k archive includes sensitive info lil his in mind before storing or sendi	ke your private Wall posts, photos and profile ing your archive.	information.	•
	0			

Once you click the "Download Archive" button you'll be prompted for your password again:

:)	Please Re-enter Your Password	×
าอ th	Bob Cusick	
	For your security, you must re-enter your password to continue.	
h	Password:	_
S	Forgot your password? Cancel Subm	it

Now – you wait. Again.

My download was 592MB. As .zip file! That is HALF A GIGABYTE .zip file! Whoa.

Create a new folder – and put the .zip file in the new folder – and then unzip it. You'll see a that there are some folders and a file called "index.html". Double-click the "index.html" file.

•	Bob Cusick	
	Profile	https://www.facebook.com/bobcusick
	Registration Date	Friday, August 17, 2007 at 11:39am PDT
No contraction of the second s	Emails	
Profile		
Contact Info	Address	Moorpark, CA, United States
Timeline	Neighborhood	• , ,
Photos	Phones	
Videos	FIDIES	
Friends	Birthday	August 6, 19
Messages	Gender	Male
Pokes	Current City	Moorpark, California
Events	Hometown	Thousand Oaks, California
Security	Relationship Status	Married to Brenda since June 30, 1990
Ads		
Applications	Family	
	Education	Thousand Oaks High UCLA Motion Picture/Television
	Workplace	UCLA Jonsson Comphrensive Cancer Center
		Programmer analyst Clickware January 2009 - Founder, CEQ

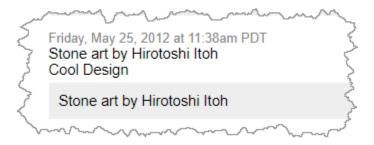
OK – so here's how it starts out. Telling me I joined Friday, August 7, 2007 at 11:39am PDT.

Then, it just goes on from there. It has all the pages I've ever liked – even ones I've "unliked", books I've read, movies, TV shows, all the groups I've ever been a part of, etc. etc.

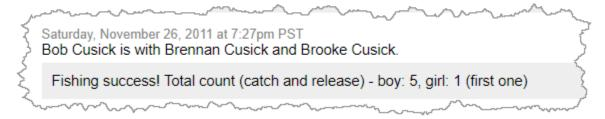
Then, under "Contact Info" – I see the names and phone numbers (all the phone numbers) of ALL my friends who provided a phone number in their profile (**even if it was not visible**).

Moving on to "Timeline" – there is **EVERY SINGLE POST** I've ever made. Even ones where I made no comment (e.g. just uploaded a picture).

It also has all the stories I shared (where I pasted a link in):



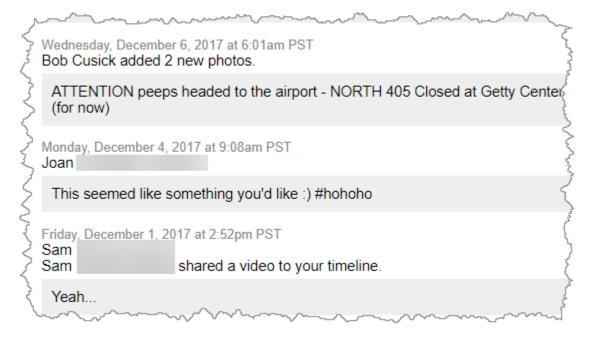
It contains the names of anyone I tagged in any post:



It has the name of the person (or page) of every photo I've "shared":

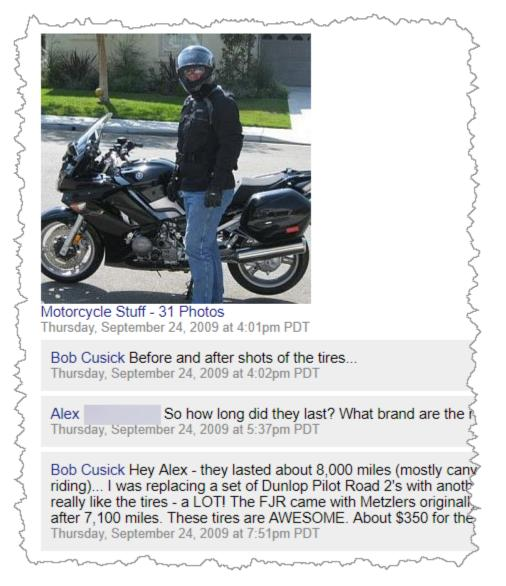
Wednesday, October 19, 2011 at 10:19am PDT Bob Cusick shared Bobby Alley's photo. Hal

It has all the times I posted from my mobile app, as well as when anyone posted on my page:




So.... Ummmm.... Yeah. Everything.

Then I moved on to "**Photos**"... and while it looked like it was random – I realized that they were just the ALBUMS that I had photos in. It also contained all the comments on that album:



Ummmm... here's the thing. If you CLICK on the album name:



It has **EVERY SINGLE PHOTO** you've ever posted – along with the comments under each photo.

I guess the "good news" is that it appears as if they only take the first 9,999 pictures. For example, I've posted over 13,000 (!) timeline photos – but they "only" downloaded 9,999:



Moving on to "**Videos**" – it was a collection of ALL the videos I had uploaded – along with a couple Facebook-produced "Bob's Friends" type of videos that I had shared! The interesting thing is that you can click on them and they'll play (they are downloaded to your local drive).

Next we get to "Friends". This was sort of a "ripper" for me.

It shows all my current **Friends** (and the date we became friends).

It shows everyone I've sent a Friend Request to (and date).

It shows everyone I've **Declined a Friend Request** (and date).

It shows everyone I've **Removed** – "unfriended" (and date).

And it show all my **Followers** and **Followees** (the people I follow).

Messages – **ALL THE MESSAGES.** This includes messages where someone spammed me – and I guess they were blocked or it was to a group I was in because all it says is "Facebook User":

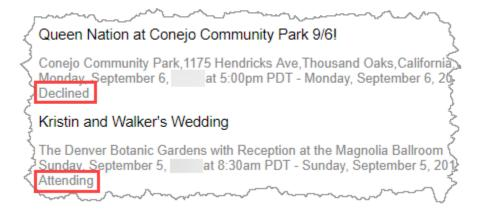
1	Var Martin Marti
۶ ۲	Conversation with Facebook User
Z	Participants: Facebook User
3	7:30pm-9:30pm we have FRESHMAN NIGHT! Join us at church for a great night of meeting the new Freshmen :) If you plan on coming
2 2 2 2 2 2 2 2 2 2 2 2 2 2 2 2 2 2 2	This is a friendly reminder to say that we hope you will join us next meet our new freshmen. We will have an El Tap taco cart and Jarrito will be a great night with great people and great food. Please reply to Em.
1	mont man and a month of the second se

There are also ALL of the messages between me and individuals – INCLUDING any photos or links or files (photos, pdf files, icons, sound files) were included in the conversation. While there are some gaps – I was able to click on a link to a sound file someone messaged me – as well as a pdf that I uploaded to someone else in another conversation.

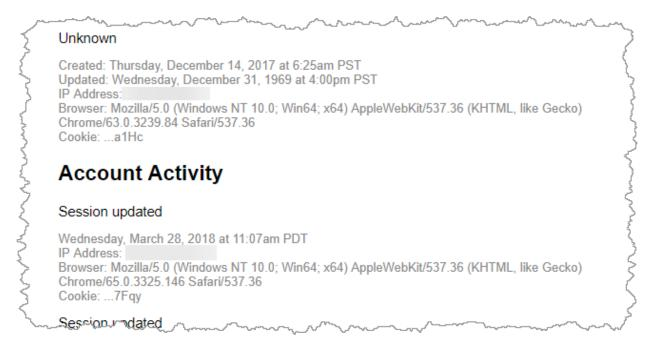
They even keep the emojis:

Conversation with Cha	intel, Brenda, Scott an	d Julie
Participants: Chantel	Brenda	, Scott
Chantel		
9		
Julie		
Thanks Chantel. Parenting c kiddos. I am happy to still be again and see you	in your lives and will contin	
Chantel		
Thanks guys! 💙 ya all!		

Now we move on to "Events". This has a list of EVERY event I was ever INVITED to – as well as my response:



Under "Security" it has **EVERY SINGLE login session** I've ever done. It also includes the Date, IP address, browser (and platform) as well as the last two digits of the security cookie:



There is the "**Applications**" link – but if you read my last article I got RID of all the applications that I "logged in with Facebook" – except one. That was the only one that showed up under my "Applications" link.

Now we move on to the Grand Finale – the "Ads" section. This contains "Ads Topics":



It also contains an "Ads History" – with every single ad I clicked on:



The thing that REALLY was interesting – was the very last section "Advertisers with your contact info" :



Mine had **221 COMPANIES** that have my contact info. Just by looking at the list here – it appears as if I logged in while in The Netherlands – as most of these companies are Dutch.

So – what can you do about it?

- You can contact all the companies (221!) who have your contact data and tell them to delete it;
- You can shrug your shoulders and count it as a cost of being social
- You can plan your Frexit (Facebook Exit)

Whatever you decide – I hope you found this guide... ummmmm... "Enlightening."